BONANZA WEALTH MANAGEMENT RESEARCH



30th August 2024

Syrma SGS Technology – BUY

CMP : Rs.440.0 Target Price : Rs.531.0 Upside : 20%+

Stop Loss: Rs.382.0 (Closing basis)

Investment Thesis

- Syrma SGS Technology Ltd. (Syrma), with over four decades of experience in electronics manufacturing, is a technology-focused engineering and design company engaged in turnkey electronics manufacturing services (EMS). It caters to diverse industries like industrial appliances, automotive, healthcare, consumer products, and IT industries. Syrma's ability to expand its market presence, particularly in the electronics manufacturing services (EMS) sector, positions it well for continued growth. As demand for electronic components surges across various industries, including automotive and healthcare, Syrma is poised to capitalize on these trends.
- Syrma has current orderbook of Rs.4,500Cr (1.2x TTM revenue) with order intake of ~Rs.1,200Cr in Q1FY25 majorly comprising orders from auto, industrial and consumer segments. It includes order received for its smart metering segment. Management expect smart metering segment to contribute revenue of Rs.200Cr in FY25. Syrma has also onboarded one German multinational client in HVAC (Heating, Ventilation & Air Conditioning) segment. Significant customer onboarding in the automotive segment also with expansion into new products. Orderbook is divided across verticals automobile (23-25%), consumer (38-40%), industrial (22-25%), healthcare (6-7%) and rest with IT & railways.
- Syrma serves both global and Indian OEMs through its comprehensive EMS range encompassing product design, quick prototyping, PCB assembly, and box build. Additionally, it offers customized end-to-end solutions for RFID tags and inlays, high-frequency magnetic components, repair, rework and automatic tester development services. Syrma is amongst the top key global manufacturers of custom RFID tags.
- Syrma operates from 13+ strategically located manufacturing facilities (north and south India). Strategically located manufacturing facilities in Tamil Nadu, Karnataka and Haryana aid in meeting export demand. Manufacturing facilities enables it to undertake a high mix of products with flexible production volume requirements. Syrma is commissioning a MedTech design center in Pune which is expected to be operational in August 2024 and a higher-capacity facility in Germany which is strategically aimed at capturing a larger share of the European market.

Financials

• Syrma's revenue & PAT grew by CAGR of 54.9% and 42.8%, respectively during FY19-24 led by strong demand and its focus on export market.

Consol. (Rs.Mn)	FY22	FY23	FY24	FY25E	FY26E
Revenue	10,197	20,484	31,538	41,000	48,380
EBITDA	965	1,912	2,020	2,727	3,327
EBITDA Margin (%)	9.5%	9.3%	6.4%	6.7%	6.9%
PAT	541	1,231	1,243	1,616	1,924
EPS (Rs.)	3.1	6.9	7.0	9.1	10.8
P/E (x)	144.9	63.7	63.1	48.5	40.8
RoE (%)	8.9%	8.0%	7.7%	9.2%	10.0%

Stock Data		
Market Cap (Rs. Mn)	78,420	
Market Cap (\$ Mn)	938.0	
Shares O/S (in Mn)	177.40	
Avg. Volume (3 month)	891,240	
52-Week Range (Rs.)	705.20 / 386.10	

Shareholding Pattern				
Promoters	46.89%			
FIIs	10.44%			
Institutions	6.45%			
Others (incl. body corporate)	36.22%			

Key Ratios	
Div Yield	0.3%
TTM PE	79.3x
ROE	6.8%
TTM EPS (Rs.)	5.5/-

Stock Performance					
Performance (%)	1M	6M	1Yr		
ABSOLUTE	-8.6%	-7.6%	-20.6%		
NIFTY 500	1.0%	11.2%	39.6%		
230 210 190 170 150 130 110 90 70	× × × ×	2 2 2 3	- 52 - 42		
Aug-22 · Oct-22 · Dec-22 · Feb-23 · Apr-23 ·	Jun-: Aug-2	Dec-3 Feb-3 Apr-3	Jun-24 Aug-24		
Syrma SGS Technology Nifty 500					

- Syrma's revenue grew by 92.9% YoY led by strong demand in auto and consumer segment. Auto, consumer, healthcare, industrials and IT & railways segments reported YoY revenue growth of 29.4%, 165.4%, 275.2%, 21.2%, and 165.3%, respectively in Q1FY25. Growth in consumer segment was led by strong execution of telecom-based consumer orders while healthcare and IT & railways segments grew due to favourable base.
- EBITDA margin was down by 230bps to 3.8% mainly on account of business mix change wherein low margin consumer business contributed higher on the mix side by about 53%. Management target to keep contribution to consumer business to ~40% going ahead.
- Management has guided for revenue growth of 40-45% YoY in FY25 and EBITDA margin of 7% in FY25.

Key Business Highlights

- Syrma SGS Technology Ltd. (Syrma) is a Chennai-based engineering and design company engaged in electronics manufacturing services (EMS). It company provides integrated services and solutions to original equipment manufacturers (OEMs) from the initial product concept stage to volume production through concept co-creation and product realization.
- Its product portfolio consists of Printed circuit board assemblies (PCBA), Radiofrequency identification (RFID) products, Electromagnetic and electromechanical parts, Motherboards and Memory products likes DRAM modules, solid state and USB drives.
- Syrma operates through 13+ manufacturing facilities, spread in North India (Himachal Pradesh, Haryana, Uttar Pradesh) and South India (Tamil Nadu, Karnataka) with a total area of 825,000+ sq. ft. and serves 270+ customers across 20+ countries. It also has 3 dedicated R&D facilities, 2 of which are located in Chennai and Gurgaon and one in Stuttgart, Germany.

Valuation

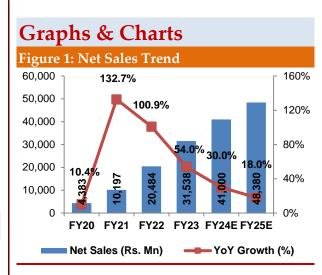
Syrma has taken the acquisition route over the years to expand its market share in the EMS sector and widen its geographical footprint. The SGS Tekniks acquisition (2020-21) provided ample headroom for growth with no customer/geography overlap. While Perfect ID acquisition (2021-22) helped acquire infrastructure and know-how for manufacturing RFID labels and passive inlay tags. More recently, Johari Digital's acquisition (2023) has helped foray into the large, fragmented and fast-growing medical devices segment.

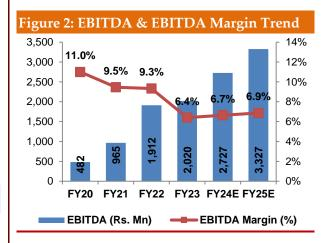
Syrma has a track record of technical innovation which involves collaboration with the engineering teams of its marquee clients. Over the years, Syrma has evolved to provide integrated services and solutions to OEMs, from the initial product concept stage to volume production through concept co-creation and product realization.

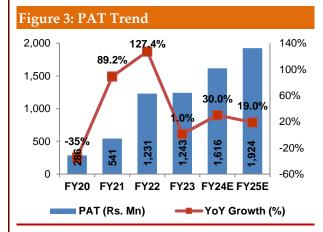
With a technology-focused engineering and design company, caters to diverse industries like industrial appliances, automotive, healthcare, consumer products, and IT industries, orderbook of Rs.4,500Cr (1.2x TTM revenue) as on Q1FY25, serves both global and Indian OEMs through its comprehensive EMS products range and 13+ strategically located manufacturing facilities, we are assigning **BUY** rating to Syrma SGS Technology Ltd. (Syrma) and value at 49.0x FY26E EPS of Rs.10.80 to arrive at target price of Rs.531.00, an upside of ~20.0%+.

Risk & Concern

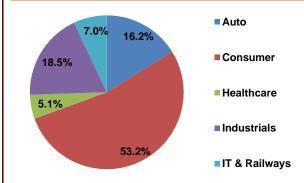
- Any increase in revenue contribution from low margin consumer segment contribution may impact overall margin of Syrma.
- Any increase in input prices as well as increase in competition may impact profitability of Syrma going ahead.
- Any delays in launch of new products and/or capacity addition may result in lower revenue growth in future.











Designation Sr. Technical Equity Research Analyst

Disclosure: M/s. Bonanza Portfolio Ltd here by declares that views expressed in this report accurately reflect view point with subject to companies/securities. M/s. Bonanza Portfolio Ltd has taken reasonable care to achieve and maintain independence and objectivity in making any recommendations. The Analysts engaged in preparation of this Report or his/her relative: - (a) do not have any financial interests in the subject company mentioned in this Report; (b) do not own 1% or more of the equity securities of the subject company mentioned in the report as of the last day of the month preceding the publication of the research report; (c) do not have any material conflict of interest at the time of publication of the Report. The Analysts engaged in preparation of this Report:- (a) have not received any compensation from the subject company in the past twelve months; (b) have not managed or co-managed public offering of securities for the subject company in the past twelve months; (c)have not received any compensation for investment banking or merchant banking or brokerage services from the subject company in the past twelve months; (d) have not received any compensation for products or services other than investment banking or merchant banking or brokerage services from the subject company in the past twelve months; (e) has not received any compensation or other benefits from the subject company or third party in connection with the Report; (f) has not served as an officer, director or employee of the subject company; (g) is not engaged in market making activity for the subject company.

M/s. Bonanza Portfolio Ltd is a registered Research Analyst under the regulation of SEBI, the year 2014. The Regn No. INH100001666 and research analyst engaged in preparing reports is qualified as per the regulation's provision.

Disclaimer: This research report has been published by M/s. Bonanza portfolio Ltd and is meant solely for use by the recipient and is not for circulation. This document is for information purposes only and information / opinions / views are not meant to serve as a professional investment guide for the readers. Reasonable care has been taken to ensure that information given at the time believed to be fair and correct and opinions based thereupon are reasonable, due to the nature of research it cannot be warranted or represented that it is accurate or complete and it should not be relied upon as such. If this report is inadvertently send or has reached to any individual, same may be ignored and brought to the attention of the sender. Preparation of this research report does not constitute a personal recommendation or take into account the particular investment objectives, financial situations, or needs of individual clients. Past performance is not a guide for future performance. This Report has been prepared on the basis of publicly available information, internally developed data and other sources believed by Bonanza portfolio Ltd to be reliable. This report should not be taken as the only base for any market transaction; however this data is representation of one of the support document among other market risk criterion. The market participant can have an idea of risk involved to use this information as the only source for any market related activity. The distribution of this report in definite jurisdictions may be restricted by law, and persons in whose custody this report comes, should observe, any such restrictions. The revelation of interest statements integrated in this analysis are provided exclusively to improve & enhance the transparency and should not be treated as endorsement of the views expressed in the analysis. The price and value of the investments referred to in this report and the income from them may go down as well as up. Bonanza portfolio Ltd or its directors, employees, affiliates or representatives do not assume any responsibility for, or warrant the accuracy, completeness, adequacy and reliability of such information / opinions / views. While due care has been taken to ensure that the disclosures and opinions given are fair and reasonable, none of the directors, employees, affiliates or representatives of M/s. Bonanza portfolio Ltd shall be liable. Research report may differ between M/s. Bonanza portfolio Ltd RAs and other companies on account of differences in, personal judgment and difference in time horizons for which recommendations are made. Research entity has not been engaged in market making activity for the subject company. Research analyst has not served as an officer, director or employee of the subject company. Research analyst have not received any compensation/benefits from the Subject Company or third party in connection with the research report.

M/s. Bonanza Portfolio Ltd at Bonanza House, Plot No. M-2, Cama Industrial Estate. Walbhat Road, Goregaon (E), Mumbai – 400063 Web site: https://www.bonanzaonline.com

Research Analyst Regn No. INH100001666

SEBI Regn. No.: INZ000212137

BSE /NSE/MCX: | CASH | DERIVATIVE | CURRENCY DERIVATIVE | COMMODITY SEGMENT |

| CDSL: | 120 33500 | NSDL: | IN 301477 | | PMS: INP 000000985 | AMFI: ARN -0186